

Vertical Bi-LiteWindow System

The Keylite Vertical Bi-Lite is a vertical window combined with a Keylite Roof Window to produce an attractive glazing feature.

Features

- ▶ **Complete Kit** Within the Keylite Vertical Bi-Lite System the following are included:
 - Vertical element and application of your choice.
 - ► All associated Vertical Bi-Lite flashings required.
 - ▶ Roof windows of your choice.
- ▶ Flexibility The Keylite Vertical Bi-Lite System is available throughout the entire Keylite Roof Window range. The Vertical element can be provide fixed shut, tilt only or tilt and turn depending on the application required.
- Futuretherm Technology All Keylite Vertical Bi-Lite System are now provided with Keylite's new innovative Futuretherm Technology.
- ▶ Operation The vertical element is opened with a handle at the top or side of the sash depending on the application required. The Roof Windows can be operated manually or alternatively with Keylite Electric Operation.
- ▶ **Appearance** Seamless combination at eaves level due to Keylite's unique flashing.



Application

- Keylite recommend installing the window so that the top frame is between 1.85 - 2.20m above the floor for ease of operation.
- For installation of roof windows above 2.2m
 Keylite also recommend electrical operation and and a laminated inner pane.

Maintenance

▶ The glazing pane of a Keylite Roof Window can be cleaned with a soft, clean cloth/ chamois or non-metal squeegee. Clean water will be sufficient for cleaning the pane. The sash can be rotated through 180° where the outer pane can become available for cleaning once locked in position using the plastic locking mechanism located along the top of the sash.

Finish Options

Interior - Pine

White (WF)

Exterior - Grey

Conservation (CW)

Guarantee

- ▶ 10 Years Keylite's hassle free guarantee on windows and all associated flashings.
- ▶ **3 Years** Keylite's hassle free guarantee on blinds, accessories and electrics.
- U Value Thermal & Hi-Therm Glazing: 1.3 w/m²K, Triple Glazed: 1.0 w/m²K

Installation and Accessory Products

Accessories

2 metre window pole (WP2M) 3 metre window pole (WP3M) Premium electric kit (PEK1W) Standard electric kit (SEK1W) Opening restrictor (OR) Security lock (SL)

Blinds

Integral Blind (I-CP or I-TH) Dim out Blind (SA/D) Black out Blind (SA/B)

Vertical Bi-Lite

Sizes and Dimensions

Length of Roof Window(s) (mm)	980, 1180, 1400			
Height of Vertical Window(s) (mm)	600, 950			
Width of Vertical Bi-Lites (mm)				
Single	780			
Double	780			
Triple	780			
Pitch	Min 20°, Max 55°			

Tilt + Turn is only available on 780mm wide, 950mm high vertical windows (single, double & triple)

	H W	H W	H W				
	Single	Double	Triple				
(nominal) WxH mm	780mm Wide	1570mm Wide	2370mm Wide				
	PINE FINISH						
H = 600mm tilt only	VBL- 780X600-T	DVBL- 780X600-T	TVBL- 780X600-T				
H = 950mm tilt only	VBL- 780X950-T	DVBL- 780X950-T	TVBL- 780X950-T				
H = 950mm tilt+turn	VBL- 780X950-TT	DVBL- 780X950-TT	TVBL- 780X950-TT				
	WHITE FINISH						

To order White Finish please insert the reference "WF" to the code ie. VBL-WF-780X950-TT



Technical Information

Vertical Element Cross Section

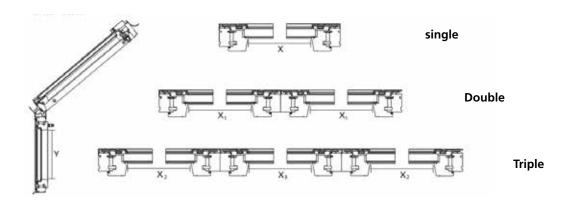
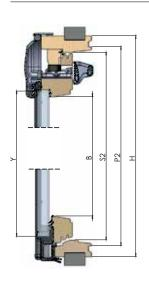
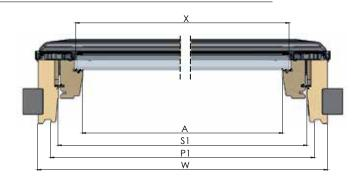


Table to show the visible Glazing, vertical window of a vertical bi-lite

vertical windo size	Single		Double		Triple		
	x 200mm	у	у	X ¹	у	X²	X3
600	565 200mm	385	355 575mm	585	385	595	615
950	565 200mm	735	735 643mm	585	375	595	615

Roof Window Cross Section



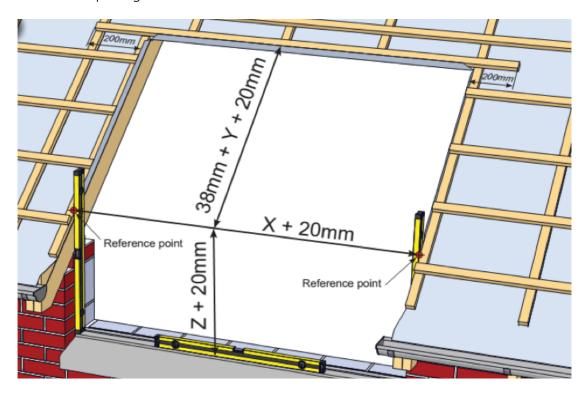






Technical Information

Structural Opening Sizes



Keylite UK

Ryder Close, Cadley Hill Industrial Estate, Swadlincote, South Derbyshire, DE11 9EU

T: +44 (0) 1283 200 150

E: info@keyliteuk.com

NI & ROI

Derryloran Industrial Est. Sandholes Road, Cookstown, Co. Tyrone, BT80 9LU

T: +44 (0) 28 8675 8921 E: info@keylite.co.uk